





What do you doing in case of emergency and evacuation? Behaviors to follow and prohibitions to respect...in pills!





By Ersula 🐵

Some preliminary information:



- The **reference regulations** is THE UNIQUE TEXT ON OCCUPATIONAL HEALTH AND SAFETY LEGISLATIVE DECREE n. 8/2008 and subsequent amendments
- The **emergency and evacuation plan** is a concise document which includes all the operations in case of emergency (fire, explosion, floding, gas leaks, ...)
- The **evacuation test** is the simulation of an emergency situation, which the evacuation is carried out along the escape route of the structure. The purpose is to familiarize with a possible emergency situation





Behavior in case of fire:



KEEP CALM AND DON'T PANIC



IN CASE OF SMOKE, FLAMES OR CONTACT WITH HOT SURFACES, SUCH AS WALLS, DOORS, ADVISE THE PERSONNEL IN CHARGE OF THE EMERGENCY MANAGEMENT SERVICE



IN CASE OF SMOKE ALONG THE ESCAPE ROUTES, FILTER THE AIR THROUGH A TISSUE PLACED TO PROTECT THE MOUTH AND NOSE, AND WALK IN THE LOWEST POSSIBLE POSITION



IN CASE OF EVACUATION DON'T USE THE LEFT AND IMPLEMENT THE SPECIFIC PROCEDURES







Behavior in case of eathquake:



KEEP CALM AND DON'T PANIC



AFTER THE EARTHQUAKE, IN CASE OF EVACUATION SIGNAL, IMPLEMENT THE SPECIFIC PROCEDURES



2

DON'T DUSH OUT OF THE ROOM



IF YOU ARE IN THE CORRIDOR, TAKE REFUGE IN THE NEAREST ROOM AND DON'T USE THE STAIRS OR THE ELEVATOR

Fonte: PEE - Piano di emergenza e di evacuazione dell'ERSU di Palermo vigente





Behavior in case of evacuation:



KEEP CALM AND DON'T PANIC



DON'T USE ELEVATORS AND WALK QUICKLY



WHEN THE ALARM SOUND, STOP ALL ACTIVITY AND COLLECT THE PERSONAL EFFECTS: LEAVE THE BOOKS AND OTHER THINGS AND LEAVE THE ROOM



DURING THE EXODUS DON'T LEAVE OBJECTS ALONG THE WAY



FOLLOW THE ESCAPE ROUTES INDICATED ON THE SAFETY SIGNIS IN ROOM AND CORRIDORS AND THE PROVISIONS OF EMERGENCY MANAGEMENT SERVICE



ONCE OUTSIDE, GO TO THE NEAREST COLLECTION POINT



Fonte: PEE - Piano di emergenza e di evacuazione dell'ERSU di Palermo vigente





Prohibitions and obligation:



NOT SMOKING



DON'T STRIKE MATCHES OR LIGHTERS



DON'T USE GAS APPLIANCES



CLEAR THE CORRIDORS OF ANY MATERIAL THAT HINDERS THE EXODUS OF PEOPLE AND CONSTITUTES A FIRE HAZARD



DON'T TAMPER AND DON'T MOVE THE FIRE EXTINGUISHERS



CLOSE FIRE RESISTANT DOORS



Fonte: PEE - Piano di emergenza e di evacuazione dell'ERSU di Palermo vigente







In summury, in case of fire:




LEAVE THE ROOM CLOSING THE WINDOWS, IF OPEN, AND THE DOOR





NOTIFY EMERGENCY
MANAGEMENT STAFF





STAY NEAR THE NEAREST ESCAPE ROUTE AND WAIT THE EVACUATION ORDER








In summary, in case of fire:




NO USE THE ELEVATORS















In summary in case of fire:



BE GIVEN BY THE CONCIERGE OR AUTOMATICALLY (ALARM ACTIVATION)



THE GENERAL EVACUATION CAN AT THE EVACUATION SIGNAL CALMLY AND ORDERLY LEAVE THE BUILDING::

- → USE THE INDICATED PATHS:
- → GO TO THE COLLECTION POINT OUTSIDE THE BUILDING:
- → DON'T BLOCK THE **ENTRANCES**:
- → DON'T USE THE ELEVATORS:
- → DON'T REMOVE PARKED CARS;
- → DON'T OCCUPE TELEPHONE LINES.









Remember to always report, your presence in the university residence (by app), so you will help us better manage emergency situations...





CIAO CIAO!



...we count on your full and effective cooperation!

